

Cantor Fitzgerald International Equity Fund

FACTSHEET

31st OCTOBER 2024



Fund Objective: The Cantor Fitzgerald International Equity Fund captures the capital growth potential inherent in equity markets over the long term. The Fund invests in a diversified portfolio of global equities to achieve long-term capital growth through active sector and global allocations. The Cantor Fitzgerald International Equity Fund returned 0.8% for October 2024. The benchmark MSCI AC World Index returned 0.3% for the same month.

The Fund promotes a range of environmental and social characteristics, and is categorised as Article 8 in accordance with SFDR.

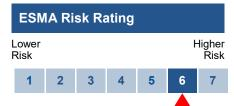
FUND MANAGERS

Philip Byrne

Pearse MacManus

Conor McDermott

FUND KEY FEATURES				
Fund Type	Equity			
Bid/Offer Spread	None			
Launch date	10.05.1995			
Base Currency	EUR			
Liquidity	Daily			
Volatility*	19.2%			
Benchmark	MSCI AC World TR Index (Eur)			
SFDR	Article 8			



Source: Cantor Fitzgerald Asset Management



PERFORMANCE UPDATE AT 31.10.2024									
	1	3		1	3 Years	5 Years	10 Years	15 Years	20 Years
	Month	Months	YTD	Year	P.A.	P.A.	P.A.	P.A.	P.A,
Cantor Fitzgerald International Equity Fund*	0.8%	3.8%	25.8%	42.1%	7.8%	14.9%	11.1%	11.8%	9.2%
MSCI AC World TR Index (Eur)	0.3%	2.1%	18.2%	29.3%	7.7%	11.7%	10.6%	11.8%	8.9%

Source: CFAM, Bloomberg and MoneyMate 31.10.2024 *Performance figures are quoted gross of management fees (0.60%) Management fees are detailed in the relevant share class addendum.

ANNUAL RETURNS									
2014	2015	2016	2017	2018	2019	2020	2021	2022	2023
16.5%	16.7%	0.6%	5.3%	-10.3%	27.2%	21.2%	27.6%	-23.7%	29.1%

Source: Cantor Fitzgerald Asset Management

WARNING: Past performance is not a reliable guide to future performance.

WARNING: The value of your investment may go down as well as up.

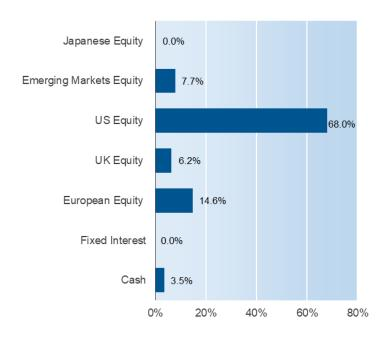
Cantor Fitzgerald Asset Management Europe Limited (trading as Cantor Fitzgerald Asset Management) is regulated by the Central Bank of Ireland.

© 2024 Morningstar, Inc. All rights reserved. The information contained herein: (1) is proprietary to Morningstar and/or its content providers; (2) may not be copied or distributed; and (3) is not warranted to be accurate, complete, or timely. Neither Morningstar nor its content providers are responsible for any damages or losses arising from any use of this information. Past performance is no guarantee of future results.

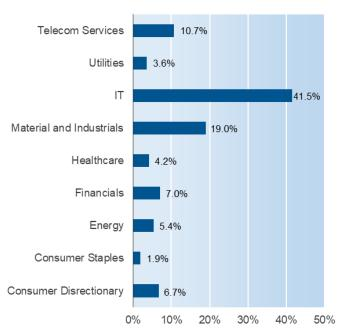
^{*&#}x27;Volatility' on a risk scale of 1 to 7, with level 1 being generally low risk and level 7 being generally high risk. The volatility is measured from past returns over a period of five years using weekly and monthly data where applicable. Prior to making an investment decision, you should talk to your financial advisor or broker in relation to the risk profile most suitable for you.

HOLDINGS

Asset Allocation



Sector Exposure



Please refer to our Monthly Market Update for the latest details on strategy and outlook from the investment team.

https://cantorfitzgerald.ie/asset-management/market-updates/

TOP 10 EQUITY HOLDINGS					
Nvidia, 6.2%	Meta, 3.3%				
Microsoft, 5.2%	ServiceNow, 2.1%				
Alphabet Inc., 4.6%	SAP, 2.1%				
Apple Computer, 4.5%	Siemens Energy, 1.9%				
Kraneshares, 3.3%	Intuitive Surgical, 1.8%				

Please refer to our website link: https://cantorfitzgerald.ie/wp-content/uploads/2019/08/policy-research-third-party-1.pdf for our policy regarding the provision of research by third parties. In relation to Cantor Fitzgerald Investment Trust - KIDs - additional information is available on request from Cantor Fitzgerald Asset Management - please contact 670 2500 or e-mail CFAMEinfo@cantor.com. Further details are available on request from Cantor Fitzgerald Asset Management.



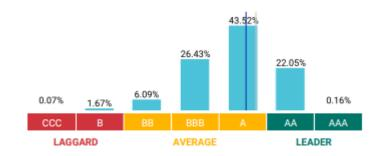
T: +353 1 670 2500 | e: CFAMEinfo@cantor.com | www.cantorfitzgerald.ie | Cantor Fitzgerald House, 23 St Stephen's Green, Dublin 2.

RESPONSIBLE INVESTING KEY CHARACTERISTICS

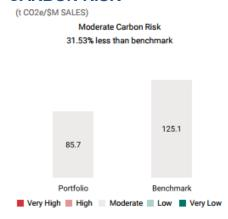
MSCI ESG RATINGS

DISTRIBUTION OF MSCI ESG FUND RATING UNIVERSE

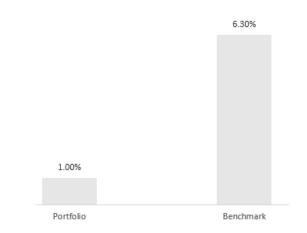




CARBON RISK



FOSSIL FUEL RESERVES %



Carbon Risk measures exposure to carbon intensive companies. It is based on MSCI CarbonMetrics, and is calculated as the portfolio weighted average of issuer carbon intensity. At the issuer level, Carbon Intensity is the ratio of annual scope 1 and 2 carbon emissions to annual revenue. Carbon Risk is categorized as Very Low (0 to <15), Low (15 to <70), Moderate (70 to <250), High (250 to <525), and Very High (>=525)

Fossil Fuel Reserves (%): The percentage of portfolio's market value exposed to companies that own fossil fuel reserves.

Data as of 30.09.2024. Certain information ©2023 MSCI ESG Research LLC. Reproduced by permission. Although Cantor Fitzgerald Asset Management information providers, including without limitation, MSCI ESG Research LLC and its affiliates (the "ESG Parties"), obtain information (the "Information") from sources they consider reliable, none of the ESG Parties warrants or guarantees the originality, accuracy and/or completeness, of any data herein and expressly disclaim all express or implied warranties, including those of merchantability and fitness for a particular purpose. The Information may only be used for your internal use, may not be reproduced or redisseminated in any form and may not be used as a basis for, or a component of, any financial instruments or products or indices. Further, none of the Information can in and of itself be used to determine which securities to buy or sell or when to buy or sell them. None of the ESG Parties shall have any liability for any errors or omissions in connection with any data herein, or any liability for any direct, indirect, special, punitive, consequential or any other damages (including lost profits) even if notified of the possibility of such damages.

ADDITIONAL INFORMATION - SUSTAINABLE FINANCE DISCLOSURE REGULATION

As this fund has been categorised as meeting the provisions set out in Article 8 of the EU SFDR, more information on what the sustainability related ambitions of the fund are and how the sustainability related ambitions of the fund are met can be found on the website: https://cantorfitzgerald.ie/asset-management/sustainability-disclosure/



T: +353 1 670 2500 | e: CFAMEinfo@cantor.com | www.cantorfitzgerald.ie | Cantor Fitzgerald House, 23 St Stephen's Green, Dublin 2.